### AGENDA COLORADO LIMITED GAMING CONTROL COMMISSION

Meeting of August 24, 2023 Beginning at 9:15 a.m. In-Person & Via Cisco Webex Division of Gaming 1707 Cole Blvd., Ste. 300 Lakewood, CO 80401

In addition to other matters that may properly be considered by the Colorado Limited Gaming Control Commission, the following items are scheduled for consideration and adoption on August 24, 2023. Times contained in the agenda are approximate.

### **PUBLIC SESSION**

I. Call to Order

### **EXECUTIVE SESSION**

Review of confidential background licensing reports scheduled for consideration during the public session.

### **PUBLIC SESSION** (reconvened)

### II. Consideration of Licensing Actions

### **Limited Gaming Licenses**

Renewal of the Retail and Master Licenses for Gemini Gaming, Inc. d/b/a Bull Durham Saloon and Casino

Renewal of the Manufacturer/Distributor Licenses for Gemini Gaming, Inc. d/b/a Bull Durham Saloon and Casino Incredible Technologies, Inc. Novomatic Americas Sales LLC

Renewal of the Operator Licenses for Incredible Technologies, Inc.
Novomatic Americas Sales LLC

### **Sports Betting Licenses**

First Vendor Major License for Amelco UK Limited d/b/a Amelco UK Ltd.

First Temporary Sports Betting Internet Operator license for Sporttrade Colorado, LLC

First Temporary Vendor Major License for Delavan Lake Trading (Colorado) LLC

Temporary Reissuance of the Sports Betting Internet Operator License for Bally's Interactive, LLC d/b/a Bally Bet

Temporary reissuance of Vendor Major Licenses for ASF LTD STRIVE PLATFORM LTD. d/b/a Strive Gaming

First Vendor Minor Licenses for
THIMBA MEDIA LIMITED
SUZOHAPP Gaming Solutions, LLC
Persona Identities, Inc.
CARLI LLOYD.COM LIMITED LIABILITY COMPANY
Firesand Limited d/b/a Firesand LLC
Mindway AI ApS d/b/a Mindway AI
ENTRAVISION DIGITAL N. AMERICA, LLC
ScaleCreative LLC
THE PHIFTH QUARTER LLC
Cape Media, LLC

Renewal of the Vendor Minor Licenses for Accertify, Inc.
2749612 Ontario Inc. d/b/a Cashew Tech Everything Media LLC
Playersbest Inc.
Rokt Corp. d/b/a ROKT
On the Avenue Marketing Group, LLC
Digital Envoy, Inc. d/b/a Digital Element
American Affiliate Co. LLC
SwellShark, LLC
Dawn P d/b/a Dawn Patrol LLC

- III. Opportunity for Public to Address the Commission
- IV. Consideration of Division Limited Gaming Financial Statements for June 2023
- V. Consideration of FY23 Limited Gaming Fund Distribution
- VI. Consideration of Division Sports Betting Financial Statements for June 2023
- VII. Consideration of the Stipulation & Agreement for Case No. DOG22002245 in the matter of Nicholas Joseph Epstein, Support License No. 50580
- VIII. Consideration of the Stipulation & Agreement for Case No. DOG22002245 in the matter of Ted Kilgore, Support License No. 50897

- IX. Consideration of Colorado Limited Gaming Regulation 30-1403 Tax Rate Adjustments & Resulting Refunds
- X. <u>Consideration of Organizational Matters</u>
- XI. Opportunity for Industry Members to Address the Commission on Current Issues and Events

### XII. Adjournment

At the discretion of the Commission, any or all of the above matters may be continued for consideration or adoption at a different time, may be considered out of order, or may be considered at the next meeting of the Commission.

### **Public Session**

### Item IV

## Limited Gaming June 2023 Financials



STATEMENT OF GAMING REVENUES,

GAMING TAXES, AND EXPENDITURES

(UNAUDITED)

FOR THE TWELVE (12) MONTHS ENDED

**JUNE 30, 2023** 



1707 Cole Blvd., Suite 300 Lakewood, CO 80401

August 24, 2023

State Treasurer and Members of the Colorado Limited Gaming Control Commission:

Pursuant to Section 44-30-203 (i), C.R.S., the Colorado Division of Gaming is required to furnish monthly a, "report which contains a full and complete statement of the division's revenues and expenses."

The attached combined financial statements for June 30, 2023 have not been audited. They contain the most current data available. This information has been collected and recorded in accordance with generally accepted accounting principles.

Respectfully submitted,

Vickie Floyd

**Division Controller** 

### COLORADO DIVISION OF GAMING FINANCIAL STATEMENTS (UNAUDITED)

### **DISTRIBUTION**

Honorable Jared Polis Governor

Representative Julie McCluskie Speaker of the House of Representatives

Senator Stephen Fenberg President of the Senate

Senator Paul Lundeen Senate Minority Leader

Representative Mike Lynch House Minority Leader

Senator Rachel Zenzinger Chair, Joint Budget Committee

Mr. Kevin Armstrong Chair, Limited Gaming Control Commission

Ms. Patsy Landaveri Vice Chair, Limited Gaming Control Commission

Mr. Shawn Coleman Limited Gaming Control Commission

Ms. Heidi Humphreys Interim Executive Director, Department of Revenue

Mr. Michael Phibbs Senior Director, Specialized Business Group, Department of Revenue

Mr. Christopher Schroder Director, Division of Gaming

Mr. Scott Koehler Accounting Director, Department of Revenue

Mr. Dustin Hoover Deputy Budget Director, Department of Revenue

Mr. Bob Jaros State Controller

Mr. Charles Scheibe Chief Financial Officer, Department of the Treasury

Ms. Aly Jabrocki State Archivist

Ms. Kerri Hunter State Auditor

Ms. Amanda King Joint Legislative Library

Ms. Megan Davisson Deputy Director for Budget, Governor's Office

Colorado State Publications

Depository and Distribution Center State of Colorado Library

## DIVISION OF GAMING STATEMENT OF REVENUES GAMING TAXES, AND EXPENDITURES (UNAUDITED)

### **TABLE OF CONTENTS**

Comparative Tax Revenues	1
Comparative Balance Sheet	2
Comparative Statement of Revenues, Expenditures, and Changes in Fund Balance	3
Budget Status	4

### COLORADO DIVISION OF GAMING TAX REVENUES COMPARISON JUNE 30, 2023 AND 2022

The Colorado Limited Gaming Control Commission assesses taxes based on adjusted gross proceeds (AGP).

### The tax rates for period ending June 30, 2023 are:

3% on AGP from charitable gaming .25% on amounts up to \$2 million 2% on amounts over \$2 million and up to \$5 million 9% on amounts over \$5 million and up to \$8 million 11% on amounts over \$8 million and up to \$10 million 16% on amounts over \$10 million and up to \$13 million 20% on amounts over \$13 million

The tax rates for year ending June 30, 2023 are the same as they were for year ending June 30, 2022.

### For Periods Beginning July 1, 2021 and 2022 through June 30, 2022 and 2023

AGP Comparison											
Range		Prior Year Current Year AGP AGP				Difference	Percent Change				
\$0 - \$2 Million	\$	2,201,402	\$	2,447,640	\$	246,238	11.19%				
\$2 - \$8 Million	\$	46,620,547	\$	42,701,702	\$	(3,918,845)	(8.41)%				
\$8 - \$10 Million	\$	24,917,870	\$	25,472,828	\$	554,958	2.23%				
\$10 - \$13+ Million	\$	954,128,567	\$	1,019,026,312	\$	64,897,745	6.80%				
Total	\$	1,027,868,386	\$	1,089,648,482	\$	61,780,096	6.01%				

<u>Tax Comparison</u>											
Range	Prior Year			Current Year		Difference	Percent				
		Tax		Tax			Change				
\$0 - \$2 Million	\$	160,504	\$	171,119	\$	10,615	6.61%				
\$2 - \$8 Million	\$	8,857,897	\$	8,626,466	\$	(231,431)	(2.61)%				
\$8 - \$10 Million	\$	4,500,966	\$	4,782,011	\$	281,045	6.24%				
\$10 - \$13 Million	\$	148,484,373	\$	159,344,119	\$	10,859,746	7.31%				
Total	\$	162,003,740	\$	172,923,715	\$	10,919,975	6.74%				

	Open Cas	inos Compariso	<u>on</u>
Range	Prior Year No. of Tax Returns Filed by Casinos	This Year No. of Tax Returns Filed by Casinos	Difference
\$0 - \$2 Million	2	3	1
\$2 - \$8 Million	8	7	(1)
\$8 - \$10 Million	3	3	0
\$10 - \$13+ Million	20	20	0
Total	33	33	0

### COLORADO DIVISION OF GAMING COMBINED BALANCE SHEETS JUNE 30, 2023 AND 2022 (UNAUDITED)

		FY 2023					FY 2022				
			RESPONSIBLE			_		RESP. GAM.			
		EXTENDED	GAMING	LIMITED	TOTAL		EXTENDED	GRANT FUND	LIMITED	TOTAL	
	G	AMING FUND	GRANT FUND	GAMING FUND	GAMING FUNDS		GAMING FUND	(RESTATED)	GAMING FUND	GAMING FUNDS	
ASSETS:											
ASSETS:											
Cash	\$	44,135,150 \$	380,658 \$	102,493,655 \$	147,009,463	\$	46,823,932 \$	0 \$	89,375,616 \$	136,199,548	
Accounts Receivable											
Gaming Taxes		0	0	17,747,924	17,747,924		0	0	16,169,582	16,169,582	
Accounts Receivable - Same Dept.		0	2,500,000	0	2,500,000		0	2,500,000	0	2,500,000	
Fines Receivable		0	0	1,054	1,054		0	0	694	694	
Miscellaneous		0	0	2,678	2,678		0	0	12,783	12,783	
Net Accounts Receivable		0	2,500,000	17,751,656	20,251,656		0	2,500,000	16,183,059	18,683,059	
Prepaid Expenses		0	0	29,366	29,366		0	0	32,371	32,371	
Prepaid Experises			<u> </u>	29,300	29,300	-	<u> </u>		32,371	32,371	
Total Current Assets	_	44,135,150	2,880,658	120,274,677	167,290,485	_	46,823,932	2,500,000	105,591,046	154,914,978	
TOTAL ASSETS	\$	44,135,150 \$	2,880,658 \$	120,274,677 \$	167,290,485	\$	46,823,932 \$	2.500.000 \$	105,591,046 \$	154,914,978	
10172 400210	Ψ	44,100,100 φ	Σ,000,000 φ	Ψ	107,230,403	- Ψ=	40,020,302 φ	Σ,000,000 φ	100,001,040	104,314,370	
LIABILITIES AND FUND BALANCE:											
Accounts Payable	\$	0 \$	330,000 \$	5,225,993 \$	5,555,993	\$	0 \$	0 \$	62,567 \$	62,567	
Accrued Payroll Payable		0	0	653,242	653,242		0	0	699,553	699,553	
Wages & Salaries Payable		0	0	34,728	34,728		0	0	34,943	34,943	
Due to Other State Agencies		0	0	62,654,165	62,654,165		0	0	62,943,315	62,943,315	
Due to Responsible Gaming Grant Fund		0	0	2,500,000	2,500,000		0	0	2,500,000	2,500,000	
Due to Other Governments		0	0	24,482,211	24,482,211		0	0	22,402,970	22,402,970	
Due to the State's General Fund		0	0	21,646,401	21,646,401		0	0	13,985,398	13,985,398	
Background and Other Deposits		0	0	275,387	275,387		0	0	216,753	216,753	
Unearned Revenue		0	0	281,868	281,868		0	0	299,846	299,846	
Total Liabilities	_	0	330,000	117,753,995	118,083,995		0	0	103,145,345	103,145,345	
FUND BALANCE:											
Restricted for:											
Required Reserve		0	0	2,491,316	2,491,316		0	0	2,413,330	2,413,330	
Extended Gaming Recipients		44,135,150	0	2,491,510	44,135,150		46,823,932	0	2,413,330	46,823,932	
Responsible Gaming		44,135,150	2,550,658	0	2,550,658		40,023,932	2,500,000	0	2,500,000	
Nonspendable:		J	2,000,000	3	2,000,000		J	2,000,000	0	2,500,000	
Prepaids		0	0	29,366	29,366		0	0	32,371	32,371	
Total Fund Balance	_	44,135,150	2,550,658	2,520,682	49,206,490		46,823,932	2,500,000	2,445,701	51,769,633	
TOTAL LIABILITIES AND FUND BALANCE	\$	44,135,150 \$	2,880,658 \$	120,274,677 \$	167,290,485	\$	46,823,932 \$	2,500,000 \$	105,591,046 \$	154,914,978	

### COLORADO DIVISION OF GAMING COMBINED STATEMENT OF REVENUES, EXPENDITURES, AND CHANGES IN FUND BALANCE (UNAUDITED) TWELVE MONTHS ENDED JUNE 30, 2023 AND 2022

EXTENDED   EXTENDED   CAMINO			FY:	2023			FY 2022				
Pubble   P		EXTENDED			TOTAL	-	EXTENDED			TOTAL	
REVENUES:  Caming Taxes  Saming Taxes  Caming Taxes  Camin		GAMING	GAMING	LIMITED	GAMING		GAMING	GRANT FUND	GAMING	GAMING	
Common   Taxaba   Same   Sam		FUND	GRANT FUND	GAMING FUND	FUNDS	_	FUND	(RESTATED)	FUND	FUNDS	
License and Application Fees	REVENUES:					-					
Background Investigations	Gaming Taxes			167,754,529 \$	167,754,529	\$	. ,	0 \$		162,004,358	
Fines			-				-	•			
Interest Income   96,971   50,474   22,93,103   24,10,548   19,713   0   837,977   857,690   COHE Revenue   0   0   0   837   937   0   0   0   20,000   2	0 0	-	-				•	-			
Color Revenue		-					ŭ	-			
TOTAL REVENUES 96.971 50.474 170.825.846 170.973.291 19.713 0 163.651,734 103.671,447 170.825.846 170.973.291 19.713 0 163.651,734 103.671,447 170.825.846 170.973.291 19.713 0 163.651,734 103.671,447 170.825.846 170.973.291 19.713 0 163.651,734 103.671,447 170.825.846 170.973.291 19.713 0 163.651,734 103.671,447 170.825.846 170.973.291 19.713 0 163.651,734 103.671,447 170.825.846 170.973.291 19.713 0 163.651,734 103.671,447 170.825.846 170.825.84								-			
Color						-					
Transfer from Limited Gaming Fund	TOTAL REVENUES	96,971	50,474	170,825,846	170,973,291	-	19,713	0	163,651,734	163,671,447	
Transfer from Limited Gaming Fund	OTHER FINANCING SOURCES / LISES										
EXPENDITURES & OTHER FIN. SOURCES   44,135,150   2,550,474   170,825,846   217,511,470   46,823,932   2,500,000   163,651,734   210,475,666		44 039 170	2 500 000	0	46 539 170		46 904 210	2 500 000	0	46 904 210	
Salaries and Benefits						-					
Salaries and Benefits	TOTAL NEVENOLO & OTTLENTIN. SOCIOLO	44,100,100	2,000,414	170,023,040	217,311,470	•	40,020,002	2,300,000	103,031,734	210,473,000	
Annual and Sick Leave Payouts O O O O O O O O O O O O O O O O O O O	EXPENDITURES:										
Annual and Sick Leave Payouts O O O O O O O O O O O O O O O O O O O	Salaries and Benefits	0	19.762	8.812.756	8.832.518		0	0	8.402.120	8.402.120	
Professional Services	Annual and Sick Leave Pavouts	0					0	0		24.927	
Travel							0				
Automobiles 0 0 0 120,661 0 0 177,231 177,231 177,231 Printing 0 0 0 18,577 18,577 0 0 0 12,800 12,800 Police Supplies 0 0 0 53,730 53,730 0 0 50,259 50,259 Computer Services & Name Searches 0 0 0 81,611 81,611 0 0 0 100,564 Motarials, Supplies, and Services 0 0 330,000 370,136 700,136 0 0 383,888 383,888 Postage 0 0 0 79,100 79,100 0 0 0 75,913 75,913 Utilities 0 0 0 79,100 79,100 0 0 0 75,913 75,913 Utilities 0 0 0 12,997 7129,977 0 0 0 30,627 26,627 Other Operating Expenditures 0 0 10,299,77 129,977 0 0 0 90,049 90,049 Leased Space 0 0 144,361 144,361 0 0 128,183 128,183 Capital Outley 0 0 2,150,054 0 0 12,1717 21,1717 Grants to Nongovernmental Organizations 0 2,150,054 0 0 1,250,054 0 0 12,1717 21,1717 Grants to Nongovernmental Organizations 0 2,150,054 0 0 0 1,19,750 Utilities Colorado Bureau of Investigation 0 0 0 219,772 219,772 0 0 0 9,704,094 97,040,094 Polydox Oblishion of Tie Prevention and Control 0 0 0 2,19,772 219,772 0 0 0 119,750 119,750 Division of Tie Prevention and Control 0 0 0 3,471,372 0 0 0 3,468,907 3,468,907 State Auditors 0 0 0 21,024 0 0 0 119,750 119,750 Division of Tie Prevention and Control 0 0 0 995,014 995,014 0 0 0 970,035 971,035 Regulatory Agencies 0 0 0 1,44,986 0 0 0 2,10,246 Colorado Expertment of Revenue 0 0 995,014 995,014 0 0 0 971,035 971,035 Regulatory Agencies 0 0 0 1,48,98,907 State Auditors 0 0 0 21,986 149,869 0 0 0 2,500 2,500 Colorado Department of Law 0 0 0 231,586 231,586 0 0 0 243,054 243,054 0 0 0 1,48,98,907 Excess of Revenue of Colorado Department of Law 0 0 0 5,887,43 5,088,743 0 0 0 1,48,80,04 14,838,0		0					0				
Printing		0					0				
Police Supplies   0		0					0	0			
Computer Services & Name Searches		0					0				
Materials, Supplies, and Services   0   330,000   370,136   700,136   0   0   383,888   383,888   Postage   0   0   0   0   79,100   79,100   0   0   0   3,532   3,532   Telephone   0   0   0   79,100   79,100   0   0   0   75,913   75,913   Utilities   0   0   0   129,977   129,977   0   0   0   26,627   26,627   0ther Operating Expenditures   0   0   129,977   129,977   0   0   0   90,049   90,049   Leased Space   0   0   144,361   144,361   0   0   128,183		0	0				0	0			
Postage		0	330.000				0				
Telephone		0					0	0			
Other Operating Expenditures         0         0         129,977         129,977         0         0         90,049         90,049           Leased Space         0         0         144,361         0         0         128,183         128,183           Capital Outlay         0         19,568         19,568         0         0         21,717         21,717           Grants to Nongovermental Organizations         0         2,150,054         0         0         0         0         0         0           EXPENDITURES - SUBTOTAL         0         2,499,816         10,335,785         12,835,601         0         0         9,704,094         9,704,094           STATE AGENCY SERVICES           Colorado Bureau of Investigation         0         0         219,772         20         0         119,750         119,750           Division of Fire Prevention and Control         0         0         21,772         20         0         210,246         210,246           Colorado State Patrol         0         0         3,471,372         3,471,372         0         0         240,245           State Auditors         0         0         2,130         21,30         0         0		0	0				0	0		75,913	
Leased Space	Utilities	0	0	30,780	30,780		0	0	26,627	26,627	
Capital Outlay         0         0         19,568         19,568         0         0         21,717         21,717           Grants to Nongovernmental Organizations         0         2,150,054         0         119,750         119,750         119,750         Division of Fire Prevention and Control         0         0         0         0         0         0         119,750 <t< td=""><td>Other Operating Expenditures</td><td>0</td><td>0</td><td>129,977</td><td>129,977</td><td></td><td>0</td><td>0</td><td>90,049</td><td>90,049</td></t<>	Other Operating Expenditures	0	0	129,977	129,977		0	0	90,049	90,049	
Grants to Nongovernmental Organizations         0         2,150,054         0         2,150,054         0         119,750         119,750         119,750         D19/350         0         0         0         0         0         0         0         119,750         0         0         119,750         0         0         119,750         119,750         0         0         0         119,750         0         0         210,246         200,246         200,246         0         0         210,246         200,246         0         0         210,246         200,246         0         0         210,246         200,246         0 <th< td=""><td>Leased Space</td><td>0</td><td>0</td><td>144,361</td><td>144,361</td><td></td><td>0</td><td>0</td><td>128,183</td><td>128,183</td></th<>	Leased Space	0	0	144,361	144,361		0	0	128,183	128,183	
EXPENDITURES - SUBTOTAL   0   2,499,816   10,335,785   12,835,601   0   0   9,704,094   9,704,094	Capital Outlay	0	0	19,568	19,568		0	0	21,717	21,717	
STATE AGENCY SERVICES   Colorado Bureau of Investigation   0   0   0   0   0   0   0   0   119,750   119,750   Division of Fire Prevention and Control   0   0   0   219,772   219,772   0   0   0   210,246   210,246   Colorado State Patrol   0   0   3,471,372   3,471,372   0   0   3,468,907   3,468,907   3,468,907   State Auditors   0   0   0   21,130   21,130   0   0   0   16,990   16,990   Indirect Costs - Department of Revenue   0   0   995,014   995,014   0   0   971,035   971,035   Regulatory Agencies   0   0   0   0   0   0   0   2,500   2,500   Colorado Department of Law   0   0   231,586   231,586   0   0   0   243,054   243,054   OIT Purchased Services   0   0   149,869   149,869   0   0   98,728   98,728   TOTAL STATE AGENCY SERVICES   0   0   5,088,743   5,088,743   0   0   5,131,210   5,131,210   TOTAL EXPENDITURES   0   2,499,816   15,429,909   17,929,725   0   0   14,838,004   14,838,004   Excess of Revenues Over Expenditures   44,135,150   50,658   155,395,937   199,581,745   46,823,932   2,500,000   148,813,730   198,137,662   Excess of Revenues Over Expenditures   44,135,150   50,658   155,395,937   199,581,745   46,823,932   2,500,000   148,813,730   198,137,662   Excess of Revenues Over Expenditures   44,135,150   50,658   155,395,937   199,581,745   46,823,932   2,500,000   148,813,730   198,137,662   Excess of Revenues Over Expenditures   44,135,150   50,658   155,395,937   199,581,745   46,823,932   2,500,000   148,813,730   198,137,662   Excess of Revenues Over Expenditures   44,135,150   50,658   155,395,937   199,581,745   46,823,932   2,500,000   148,813,730   198,137,662   Excess of Revenues Over Expenditures   44,135,150   50,658   155,395,937   199,581,745   46,823,932   2,500,000   148,813,730   198,137,662   Excess of Revenues Over Expenditures   44,135,150   50,658   155,395,937   199,581,745   46,823,932   2,500,000   148,813,730   198,137,662   Excess of Revenues Over Expenditures   44,135,150   50,658   155,395,937   199,581,745   46,823,932   2,500,000   148,813,730   199,15	Grants to Nongovernmental Organizations	0	2,150,054	0	2,150,054		0	0	0	0	
Colorado Bureau of Investigation         0         0         0         0         0         119,750         119,750           Division of Fire Prevention and Control         0         0         219,772         0         0         210,246         210,246           Colorado State Patrol         0         0         3,471,372         3,471,372         0         0         3,488,907         3,488,907           State Auditors         0         0         0         21,130         21,130         0         0         16,990         16,990           Indirect Costs - Department of Revenue         0         0         995,014         995,014         0         0         971,035         971,035           Regulatory Agencies         0         0         0         0         0         0         0         2,500         2,500         2,500         2,500         2,500         2,500         2,500         2,500         2,500         2,500         2,500         2,500         2,500         2,500         2,500         2,500         2,2500         2,2500         2,2500         2,2500         2,2500         2,2500         2,2500         2,2500         2,250,250         2,250,250         2,250,250         2,250,250         2,250,250	EXPENDITURES - SUBTOTAL	0	2,499,816	10,335,785	12,835,601		0	0	9,704,094	9,704,094	
Colorado Bureau of Investigation         0         0         0         0         0         119,750         119,750           Division of Fire Prevention and Control         0         0         219,772         0         0         210,246         210,246           Colorado State Patrol         0         0         3,471,372         3,471,372         0         0         3,488,907         3,488,907           State Auditors         0         0         0         21,130         21,130         0         0         16,990         16,990           Indirect Costs - Department of Revenue         0         0         995,014         995,014         0         0         971,035         971,035           Regulatory Agencies         0         0         0         0         0         0         0         2,500         2,500         2,500         2,500         2,500         2,500         2,500         2,500         2,500         2,500         2,500         2,500         2,500         2,500         2,500         2,500         2,2500         2,2500         2,2500         2,2500         2,2500         2,2500         2,2500         2,2500         2,250,250         2,250,250         2,250,250         2,250,250         2,250,250	07475 405N0V 05DV 4050										
Division of Fire Prevention and Control   0		0		0			•		440.750	440.750	
Colorado State Patrol 0 0 3,471,372 3,471,372 0 0 3,468,907 3,468,907 State Auditors 0 0 0 21,130 21,130 0 0 16,990 16,990 Indirect Costs - Department of Revenue 0 0 0 995,014 995,014 0 0 0 971,035 971,035 Regulatory Agencies 0 0 0 0 0 0 0 0 0 0 0 0 2,500 2,500 Colorado Department of Law 0 0 0 231,586 231,586 0 0 0 243,054 243,054 OIT Purchased Services 0 0 0 149,869 149,869 0 0 98,728 98,728 TOTAL STATE AGENCY SERVICES 0 0 5,088,743 5,088,743 0 0 0 5,131,210 5,131,210    Non Personal Services Background Exp. 0 5,088,743 5,088,743 0 0 0 2,700 2,700 TOTAL EXPENDITURES 0 2,499,816 15,429,909 17,929,725 0 0 14,838,004 14,838,004    Excess of Revenues Over Expenditures 44,135,150 50,658 155,395,937 199,581,745 46,823,932 2,500,000 148,813,730 198,137,662    Limited Gaming Distribution 0 0 0 (111,282,777) 0 0 0 (101,831,683) Transferred to Extended Gaming Fund 0 0 0 (44,038,179) (44,038,179) 0 0 0 (46,804,219) FY22 & FY21 Extended Gaming Distr. (46,823,932) 2,500,000 2,445,701 51,769,633 17,647,531) 0 2,267,873 19,915,404		-		-							
State Auditors         0         0         21,130         21,130         0         0         16,990         10,990           Indirect Costs - Department of Revenue         0         0         995,014         995,014         0         0         971,035         971,035           Regulatory Agencies         0         0         0         0         0         0         0         0         2,500           Colorado Department of Law         0         0         231,586         231,586         0         0         243,054         243,054           OIT Purchased Services         0         0         149,869         149,869         0         0         98,728         98,728           TOTAL STATE AGENCY SERVICES         0         0         5,088,743         5,088,743         0         0         2,700         2,700           Non Personal Services Background Exp.         0         0         5,381         5,381         0         0         2,700         2,700           TOTAL EXPENDITURES         0         2,499,816         15,429,909         17,929,725         0         0         14,838,004         14,838,004           Excess of Revenues Over Expenditures         44,135,150         50,658         155,395		-					•	-			
Indirect Costs - Department of Revenue		ŭ					•				
Regulatory Agencies         0         0         0         0         0         0         2,500         2,500           Colorado Department of Law         0         0         231,586         231,586         0         0         243,054         243,054           OIT Purchased Services         0         0         149,869         149,869         0         0         98,728         98,728           TOTAL STATE AGENCY SERVICES         0         0         5,088,743         5,088,743         0         0         5,131,210           Non Personal Services Background Exp.         0         0         5,381         5,381         0         0         2,700         2,700           TOTAL EXPENDITURES         0         2,499,816         15,429,909         17,929,725         0         0         14,838,004         14,838,004           Excess of Revenues Over Expenditures         44,135,150         50,658         155,395,937         199,581,745         46,823,932         2,500,000         148,813,730         198,137,662           Limited Gaming Distribution         0         0         (111,282,777)         (111,282,777)         0         0         (101,831,683)           Transferred to Extended Gaming Fund         0         0         (		ŭ					-				
Colorado Department of Law         0         0         231,586         231,586         0         0         243,054         243,054           OIT Purchased Services         0         0         149,869         149,869         0         0         98,728         98,728           TOTAL STATE AGENCY SERVICES         0         0         5,088,743         5,088,743         0         0         5,131,210         5,131,210           Non Personal Services Background Exp.         0         0         0         5,381         5,381         0         0         2,700         2,700           TOTAL EXPENDITURES         0         2,499,816         15,429,909         17,929,725         0         0         14,838,004         14,838,004           Excess of Revenues Over Expenditures         44,135,150         50,658         155,395,937         199,581,745         46,823,932         2,500,000         148,813,730         198,137,662           Limited Gaming Distribution         0         0         (111,282,777)         (111,282,777)         0         0         (101,831,683)         (101,831,683)           Transferred to Extended Gaming Fund         0         0         (44,038,179)         0         0         (46,804,219)         (46,804,219)         (46,804,219)		ŭ					ŭ				
OIT Purchased Services         0         0         149,869         149,869         0         0         98,728         99,728           TOTAL STATE AGENCY SERVICES         0         0         5,088,743         5,088,743         0         0         5,131,210         5,131,210           Non Personal Services Background Exp.         0         0         0         5,381         5,381         0         0         2,700         2,700           TOTAL EXPENDITURES         0         2,499,816         15,429,909         17,929,725         0         0         14,838,004         14,838,004           Excess of Revenues Over Expenditures         44,135,150         50,658         155,395,937         199,581,745         46,823,932         2,500,000         148,813,730         198,137,662           Limited Gaming Distribution         0         0         (111,282,777)         (111,282,777)         0         0         (101,831,683)         (101,831,683)           Transferred to Extended Gaming Fund         0         0         (44,038,179)         0         0         (46,804,219)         (46,804,219)           FY22 & FY21 Extended Gaming Distr.         (46,823,932)         0         0         (46,823,932)         (17,647,531)         0         2,267,873         19,915		•		-			-				
TOTAL STATE AGENCY SERVICES         0         0         5,088,743         5,088,743         0         0         5,131,210         5,131,210           Non Personal Services Background Exp.         0         0         5,381         5,381         0         0         2,700         2,700           TOTAL EXPENDITURES         0         2,499,816         15,429,909         17,929,725         0         0         14,838,004         14,838,004           Excess of Revenues Over Expenditures         44,135,150         50,658         155,395,937         199,581,745         46,823,932         2,500,000         148,813,730         198,137,662           Limited Gaming Distribution         0         0         (111,282,777)         (111,282,777)         0         0         (101,831,683)         (101,831,683)           Transferred to Extended Gaming Fund         0         0         (44,038,179)         0         0         (46,804,219)         (46,804,219)         (46,804,219)         (46,804,219)         (46,804,219)         0         0         (17,647,531)         0         0         (17,647,531)         0         2,267,873         19,915,404           FUND BALANCE AT JULY 1, 2022 & 2021         46,823,932         2,500,000         2,445,701         51,769,633         17,647,53	·						-				
Non Personal Services Background Exp. 0 0 5,381 5,381 0 0 2,700 2,700 TOTAL EXPENDITURES 0 2,499,816 15,429,909 17,929,725 0 0 14,838,004 14,838,004  Excess of Revenues Over Expenditures 44,135,150 50,658 155,395,937 199,581,745 46,823,932 2,500,000 148,813,730 198,137,662  Limited Gaming Distribution 0 0 (111,282,777) (111,282,777) 0 0 0 (101,831,683) (101,831,683) Transferred to Extended Gaming Fund 0 0 (44,038,179) 0 0 0 (46,804,219) FY22 & FY21 Extended Gaming Distr. (46,823,932) 0 0 (46,823,932) (17,647,531) 0 0 (17,647,531)  FUND BALANCE AT JULY 1, 2022 & 2021 46,823,932 2,500,000 2,445,701 51,769,633 17,647,531 0 2,267,873 19,915,404						-					
TOTAL EXPENDITURES         0         2,499,816         15,429,909         17,929,725         0         0         14,838,004         14,838,004           Excess of Revenues Over Expenditures         44,135,150         50,658         155,395,937         199,581,745         46,823,932         2,500,000         148,813,730         198,137,662           Limited Gaming Distribution         0         0         (111,282,777)         (111,282,777)         0         0         (101,831,683)         (101,831,683)           Transferred to Extended Gaming Fund FY22 & FY21 Extended Gaming Distr.         0         0         (44,038,179)         0         0         (46,804,219)         (46,804,219)           FUND BALANCE AT JULY 1, 2022 & 2021         46,823,932         2,500,000         2,445,701         51,769,633         17,647,531         0         2,267,873         19,915,404	TOTAL STATE AGENCT SERVICES			3,000,743	3,000,743	-			3,131,210	3,131,210	
TOTAL EXPENDITURES         0         2,499,816         15,429,909         17,929,725         0         0         14,838,004         14,838,004           Excess of Revenues Over Expenditures         44,135,150         50,658         155,395,937         199,581,745         46,823,932         2,500,000         148,813,730         198,137,662           Limited Gaming Distribution         0         0         (111,282,777)         (111,282,777)         0         0         (101,831,683)         (101,831,683)           Transferred to Extended Gaming Fund FY22 & FY21 Extended Gaming Distr.         0         0         (44,038,179)         0         0         (46,804,219)         (46,804,219)           FUND BALANCE AT JULY 1, 2022 & 2021         46,823,932         2,500,000         2,445,701         51,769,633         17,647,531         0         2,267,873         19,915,404	Non Personal Services Background Exp.	0	0	5.381	5.381		0	0	2.700	2.700	
Limited Gaming Distribution       0       0       (111,282,777)       (111,282,777)       0       0       (101,831,683)       (101,831,683)         Transferred to Extended Gaming Fund       0       0       (44,038,179)       0       0       (46,804,219)       (46,804,219)         FY22 & FY21 Extended Gaming Distr.       (46,823,932)       0       0       (46,823,932)       (17,647,531)       0       0       (17,647,531)    FUND BALANCE AT JULY 1, 2022 & 2021          46,823,932       2,500,000       2,445,701       51,769,633       17,647,531       0       2,267,873       19,915,404			2,499,816			-	0				
Limited Gaming Distribution       0       0       (111,282,777)       (111,282,777)       0       0       (101,831,683)       (101,831,683)         Transferred to Extended Gaming Fund       0       0       (44,038,179)       0       0       (46,804,219)       (46,804,219)         FY22 & FY21 Extended Gaming Distr.       (46,823,932)       0       0       (46,823,932)       (17,647,531)       0       0       0       (17,647,531)         FUND BALANCE AT JULY 1, 2022 & 2021       46,823,932       2,500,000       2,445,701       51,769,633       17,647,531       0       2,267,873       19,915,404						_					
Transferred to Extended Gaming Fund 0 0 (44,038,179) (44,038,179) 0 0 (46,804,219) (46,804,219) FY22 & FY21 Extended Gaming Distr. (46,823,932) 0 0 (46,823,932) (17,647,531) 0 0 (17,647,531) FUND BALANCE AT JULY 1, 2022 & 2021 46,823,932 2,500,000 2,445,701 51,769,633 17,647,531 0 2,267,873 19,915,404	Excess of Revenues Over Expenditures	44,135,150	50,658	155,395,937	199,581,745		46,823,932	2,500,000	148,813,730	198,137,662	
FY22 & FY21 Extended Gaming Distr.       (46,823,932)       0       0       (46,823,932)       (17,647,531)       0       0       (17,647,531)         FUND BALANCE AT JULY 1, 2022 & 2021       46,823,932       2,500,000       2,445,701       51,769,633       17,647,531       0       2,267,873       19,915,404	Limited Gaming Distribution	0	0	(111,282,777)	(111,282,777)		0	0	(101,831,683)	(101,831,683)	
FY22 & FY21 Extended Gaming Distr. (46,823,932) 0 0 (46,823,932) (17,647,531) 0 0 (17,647,531)  FUND BALANCE AT JULY 1, 2022 & 2021 46,823,932 2,500,000 2,445,701 51,769,633 17,647,531 0 2,267,873 19,915,404	Transferred to Extended Gaming Fund	0	0	(44,038,179)	(44,038,179)		0	0	(46,804,219)	(46,804,219)	
	FY22 & FY21 Extended Gaming Distr.	(46,823,932)	0	0	(46,823,932)		(17,647,531)	0	0	(17,647,531)	
TOTAL FUND BAL. JUNE 30, 2023 & 2022 \$ 44,135,150 \$ 2,550,658 \$ 2,520,682 \$ 49,206.490 \$ 46.823.932 \$ 2,500,000 \$ 2,445,701 \$ 51,769,633	FUND BALANCE AT JULY 1, 2022 & 2021	46,823,932	2,500,000	2,445,701	51,769,633	-	17,647,531	0	2,267,873	19,915,404	
	TOTAL FUND BAL. JUNE 30, 2023 & 2022	\$ 44.135.150 <b>\$</b>	2.550.658 \$	2.520.682 \$	49.206.490	\$	46.823.932 \$	2.500.000 \$	2.445.701 \$	51.769.633	

### **COLORADO DIVISION OF GAMING** STATEMENT OF BUDGET TO ACTUAL **TWELVE MONTHS ENDED JUNE 30, 2023** (UNAUDITED)

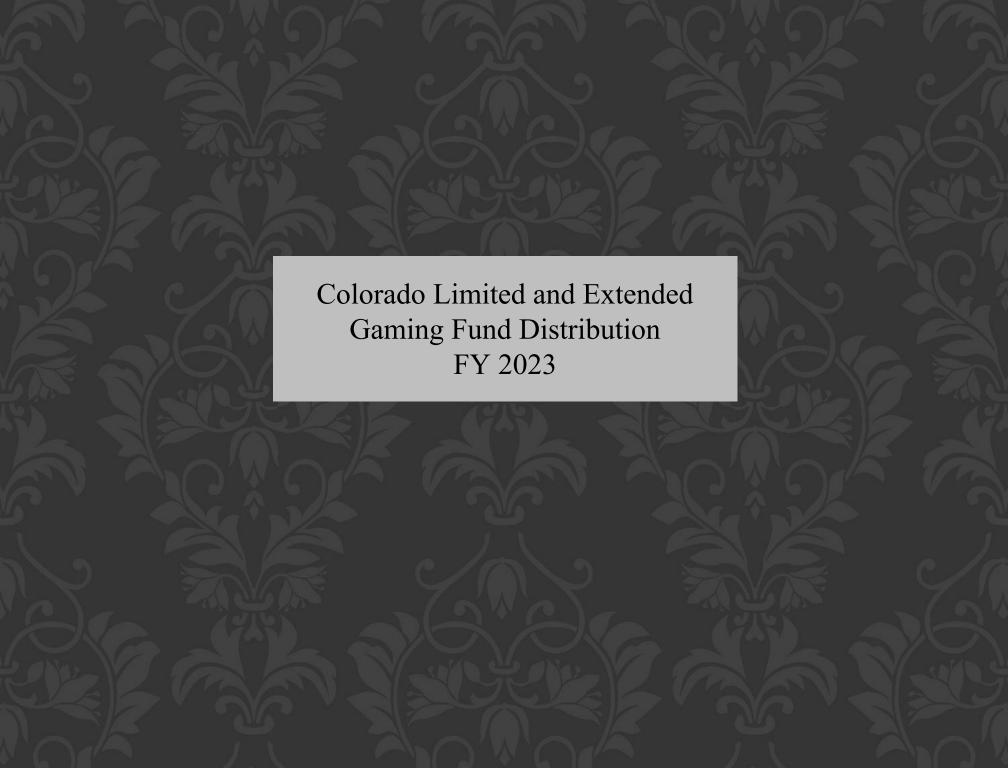
	BEGINNING BUDGET *	SUPPLE- MENTAL CHANGES / ROLLFORWARDS	ANNUAL REVISED ESTIMATED BUDGET **	YEAR-TO-DATE ACTUAL	OVER / (UNDER) ANNUAL BUDGET	% EARNED % EXPENDED OF ANNUAL BUDGET
REVENUES:						
Gaming Taxes License and Application Fees Background Investigations Fines and Fees Interest Revenue Other Revenue	\$ 166,507,340 649,710 164,551 0 669,286	\$ 0 0 0 0 0	\$ 166,507,340 649,710 164,551 0 669,286	\$ 167,754,529 700,483 102,006 4,788 2,263,103 937	\$ 1,247,189 50,773 (62,545) 4,788 1,593,817 937	100.75% 107.81% 61.99% 100.00% 338.14% 100.00%
TOTAL REVENUES	167,990,887	0	167,990,887	170,825,846	2,834,959	101.69%
EXPENDITURES:						
Personal Services	10,306,436	0	10,306,436	9,109,627	(1,196,809)	88.39%
Operating Expenditures	781,994	(75,000)	706,994	605,563	(101,431)	85.65%
Workers Compensation	25,015	, O	25,015	25,015	(0)	100.00%
Risk Management	38,439	0	38,439	38,439	0	100.00%
Licensure Activities	127,074	0	127,074	85,571	(41,503)	67.34%
Leased Space	155,000	0	155,000	144,361	(10,639)	93.14%
Vehicle Lease Payments - Fixed	118,486	0	118,486	107,680	(10,806)	90.88%
Vehicle Lease Payments - Variable	86,000	(2,000)	84,000	84,000	) O	100.00%
Utilities	28,925	, O	28,925	28,925	0	100.00%
Legal Services	286,686	(55,100)	231,586	231,586	0	100.00%
CORE Operations	86,243	0	86,243	86,243	0	100.00%
Payments to Office of Information Technology	149,869	0	149,869	149,869	0	100.00%
IT Division - MIPC Phones & ISD	51,269	0	51,269	41,491	(9,778)	80.93%
Indirect Costs - Department of Revenue	1,165,499	0	1,165,499	995,014	(170,485)	85.37%
State Agency Services	4,018,554	0	4,018,554	3,691,144	(327,410)	91.85%
Division Expenditures	17,425,489	(132,100)	17,293,389	15,424,528	(1,868,861)	89.19%
Non Personal Services Background Expenditures	68,425	0	68,425	5,381	(63,044)	7.86%
TOTAL EXPENDITURES	17,493,914	(132,100)	17,361,814	15,429,909	(1,931,905)	88.87%
EXCESS OF REVENUES OVER EXPENDITURES	\$150,496,973	N/A	\$ 150,629,073	\$ 155,395,937	\$ 4,766,864	103.16%

<sup>\*</sup> Represents original information given to the Commission in April and May of 2022. The percent of the fiscal year elapsed through June 30, 2023 is 100%.

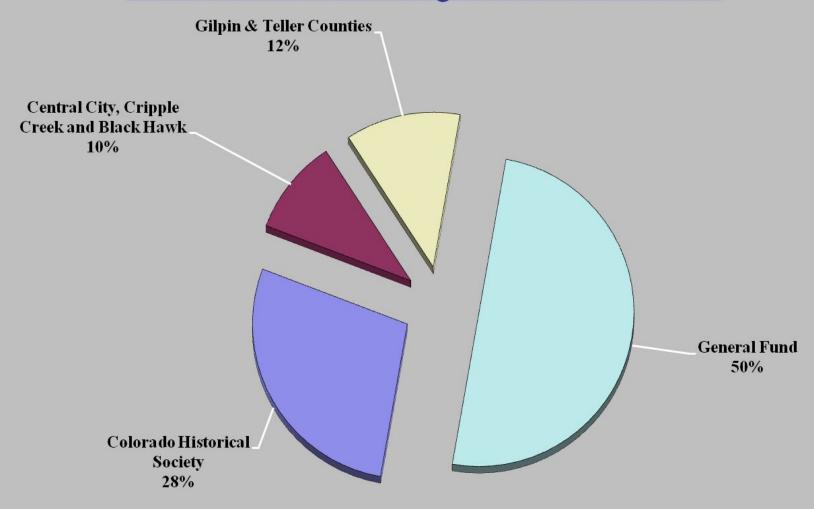
\*\* Amount includes Long Bill items and Supplemental Appropriations.

### Item V

## Limited Gaming Fund Distribution FY23

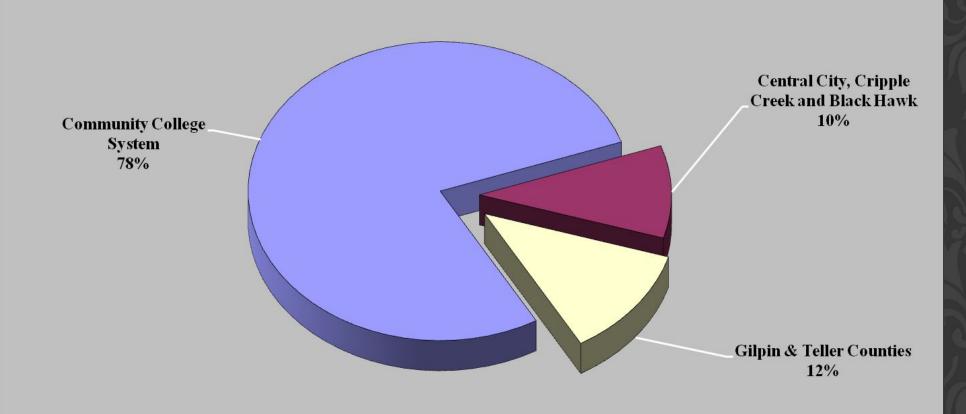


### Colorado Limited Gaming Distribution Formula



### Colorado Extended Gaming Distribution Formula

(Amendment 50 Recipients)



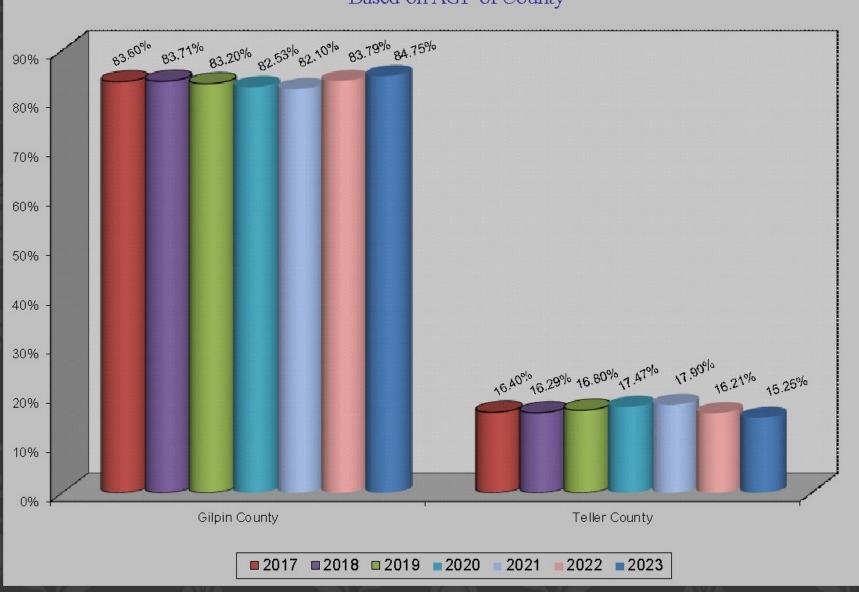
### **COLORADO DIVISION OF GAMING**

### JUNE 30, 2023 AND 2022 FUND DISTRIBUTION COMPARISON

	6/30/2023	6/30/2022	Difference	% Difference
Colorado Historical Society	\$ 31,159,177.63	\$ 28,512,871.13	\$ 2,646,306.50	9.28%
Historical Society Strategic Initiatives Fund	7. Ann and an	3,000,000.00	(3,000,000.00)	(100.00)%
Creative Industries Cash Fund	2,000,000.00	2,000,000.00	0.00	0.00%
Local Gov'tLimited Gaming ImpactFund	6,394,987.25	6,330,443.73	64,543.52	1.02%
Colorado Travel and Tourism Promotion Fund	15,000,000.00	15,000,000.00	0.00	0.00%
Colorado Office of Film, TV, and Media Operational Cash Fund	500,000.00	500,000.00	0.00	0.00%
Innovative Higher Education Research Fund	2,100,000.00	2,100,000.00	0.00	0.00%
Advanced Industries Acceleration Cash Fund	5,500,000.00	5,500,000.00	0.00	0.00%
Total Payments to Other State Agencies	62,654,164.88	62,943,314.86	(289,149.98)	(0.46)%
City of Black Hawk	8,574,337.99	7,714,768.27	859,569.72	11.14%
City of Central	856,877.39	817,708.42	39,168.97	4.79%
City of Cripple Creek	1,697,062.35	1,650,691.57	46,370.78	2.81%
Gilpin County	11,317,458.45	10,238,972.02	1,078,486.43	10.53%
Teller County	2,036,474.82	1,980,829.89	55,644.93	2.81%
Total Payment Due to Other Governments	24,482,211.00	22,402,970.17	2,079,240.83	9.28%
Due to the Responsible Gaming Grant Program Cash Fund	2,500,000.00	2,500,000.00	· · · · · · · · · · · · · · · · · · ·	0.00%
Due to the General Fund	21,646,401.38	13,985,397.57	7,661,003.81	54.78%
-	×		<del>-</del>	
Due to Original Recipients	111,282,777.26	101,831,682.60	9,451,094.66	9.28%
		4 (02 000 20	(2(2,272,40)	(F 74)0;
Cities of Black Hawk, Central, and Cripple Creek	4,413,515.04		(268,878.19)	(5.74)%
Gilpin and Teller Counties	5,296,218.04		(322,653.83)	(5.74)%
Community College Sys tem	34,425,417.27	36,522,667.16	(2,097,249.89)	(5.74)%
Due to Extended Garning Recipients	44,135,150.35	46,823,932.26	(2,688,781.91)	(5.74)%
J	9200 <b>1</b> 1 1		<u> </u>	.,,
Total Distribution	\$ 155,417,927.61	\$ 148,655,614.86	\$ 6,762,312.75	4.55%

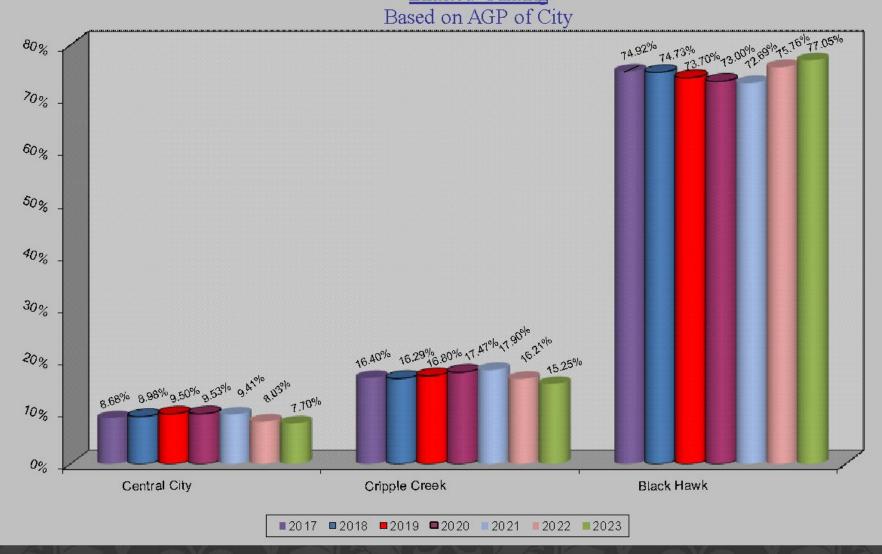
### County Distribution Share

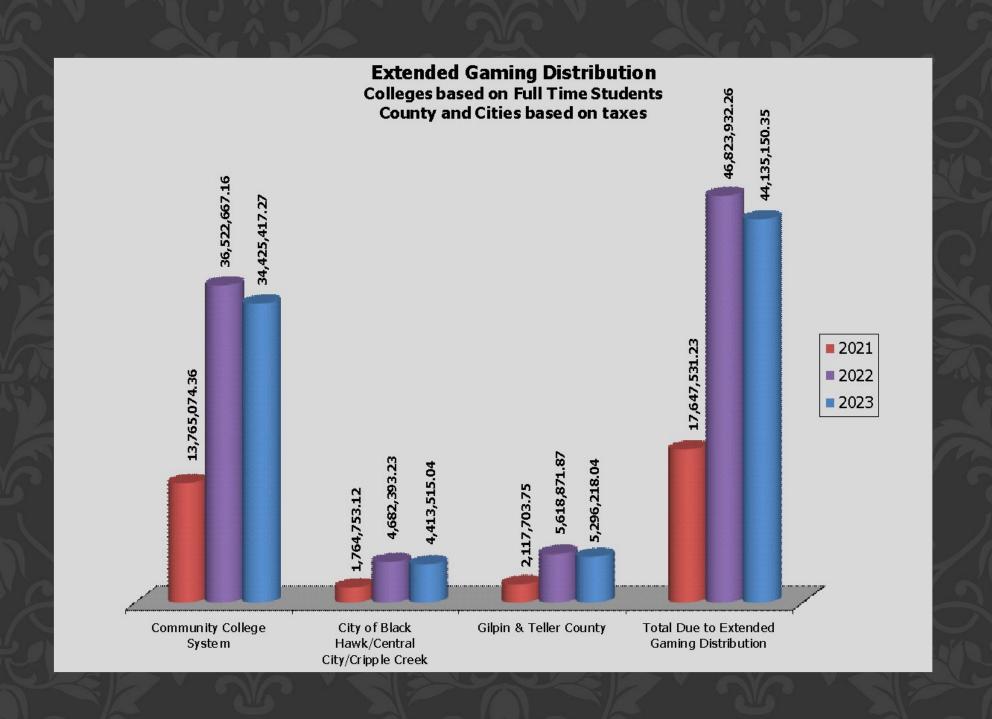
Limited Gaming
Based on AGP of County



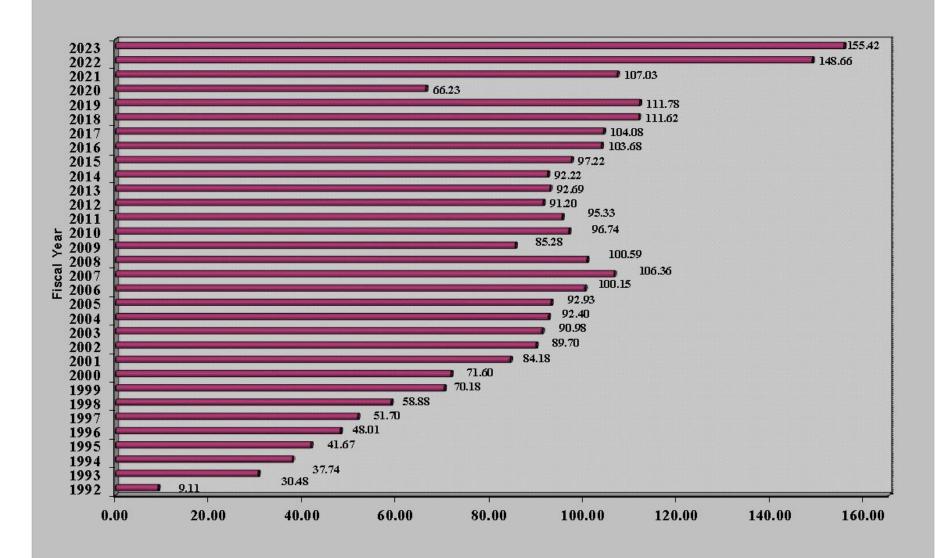
### City Distribution Share

**Limited Gaming** 





### **Total Distribution**



Millions of Dollars

### Item VI

### Sports Betting June 2023 Financials



STATEMENT OF SPORTS BETTING REVENUES,
SPORTS BETTING TAXES, AND EXPENDITURES
(UNAUDITED)

FOR THE TWELVE (12) MONTHS ENDED
JUNE 30, 2023

## DIVISION OF GAMING STATEMENT OF REVENUES SPORTS BETTING TAXES, AND EXPENDITURES (UNAUDITED)

### **TABLE OF CONTENTS**

Comparative Balance Sheet	1
Comparative Statement of Revenues, Expenditures, and Changes in Fund Balance	2
Budget Status	3

### COLORADO DIVISION OF GAMING SPORTS BETTING COMBINED BALANCE SHEETS JUNE 30, 2023 AND 2022 (UNAUDITED)

			FY 2023				FY 2022	
	Н	OLD-HARMLESS	SPORTS	TOTAL SPORTS	_	HOLD-HARMLESS	SPORTS	TOTAL SPORTS
	_	FUND	BETTING FUND	BETTING FUNDS	_	FUND	BETTING FUND	BETTING FUNDS
ASSETS:								
Cash Accounts Receivable	\$	1,271,076 \$	24,942,710 \$	26,213,786	\$	493,165 \$	12,782,162 \$	13,275,327
Sports Betting Taxes		0	1,232,909	1,232,909		0	268,799	268,799
Fines Receivable		0	84	84		0	84	84
Miscellaneous	_	0	540	540	_	0	3,507	3,507
Net Accounts Receivable		0	1,233,533	1,233,533		0	272,390	272,390
Prepaid Expenses		0	16,356	16,356	_	0	17,477	17,477
Total Current Assets		1,271,076	26,192,599	27,463,675	_	493,165	13,072,029	13,565,194
TOTAL ASSETS	\$	1,271,076 \$	26,192,599 \$	27,463,675	\$	493,165 \$	13,072,029 \$	13,565,194
Accounts Payable Accrued Payroll Payable Wages & Salaries Payable Background Deposits Unearned Revenue	\$	0 \$ 0 0 0	12,026 \$ 184,900 2,189 467,064 72,291	12,026 184,900 2,189 467,064 72,291	\$	0 \$ 0 0 0	7,851 \$ 142,342 42,565 477,371 147,906	7,851 142,342 42,565 477,371 147,906
Total Liabilities	_	0	738,470	738,470	-	0	818,035	818,035
FUND BALANCE: Restricted for:								
Sports Betting Distribution Hold-Harmless Recipients Nonspendable:		0 1,271,076	25,437,773 0	25,437,773 1,271,076		0 493,165	12,236,517 0	12,236,517 493,165
Prepaids		0	16,356	16,356		0	17,477	17,477
Total Fund Balance	_	1,271,076	25,454,129	26,725,205	-	493,165	12,253,994	12,747,159
TOTAL LIABILITIES AND FUND BALANCE	\$	1,271,076 \$	26,192,599 \$	27,463,675	\$	493,165 \$	13,072,029 \$	13,565,194

### COLORADO DIVISION OF GAMING SPORTS BETTING COMBINED STATEMENT OF REVENUES, EXPENDITURES, AND CHANGES IN FUND BALANCE TWELVE MONTHS ENDED JUNE 30, 2023 AND 2022 (UNAUDITED)

		FY 2023		FY 2022			
	HOLD-HARMLESS	SPORTS	TOTAL SPORTS	HOLD-HARMLESS	SPORTS	TOTAL SPORTS	
	FUND	BETTING FUND	BETTING FUNDS	FUND	BETTING FUND	BETTING FUNDS	
REVENUES:	<u> </u>						
Sports Betting Taxes	\$ 0 9	25,613,575 \$		\$ 0\$	, -, -	12,445,448	
License and Application Fees	0	175,570	175,570	0	157,940	157,940	
Sports Betting Operations Fees	0	1,985,500	1,985,500	0	2,107,100	2,107,100	
Background Investigations	0	101,184	101,184	0	78,867	78,867	
Fines	0	214,752	214,752	0	155,420	155,420	
Interest Income	31,184	439,884	471,068	4,383	99,180	103,563	
Other Revenue	0	449	449	0	164	164	
TOTAL REVENUES	31,184	28,530,914	28,562,098	4,383	15,044,119	15,048,502	
EXPENDITURES:							
Salaries and Benefits	0	2,402,590	2,402,590	0	1,949,432	1,949,432	
Annual and Sick Leave Payouts	0	3,795	3,795	0	23,985	23,985	
Professional Services	0	176,564	176,564	0	45,880	45,880	
Travel	0	21,758	21,758	0	23,479	23,479	
Automobiles	0	24,668	24,668	0	16,965	16,965	
Printing	0	2,321	2,321	0	1,590	1,590	
Police Supplies	0	6,965	6,965	0	7,263	7.263	
Computer Services & Name Searches	0	27,891	27,891	0	20.878	20.878	
Materials, Supplies, and Services	0	73,885	73,885	0	39,093	39,093	
Postage	0	266	266	0	454	454	
Telephone	0	13,556	13,556	0	10,311	10,311	
Other Operating Expenditures	0	31,217	31,217	0	19,459	19,459	
Leased Space	0	36,090	36,090	0	32,046	32,046	
EXPENDITURES - SUBTOTAL	0	2,821,566	2,821,566	0	2,190,835	2,190,835	
STATE AGENCY SERVICES							
Colorado Bureau of Investigation	0	0	0	0	6,303	6,303	
State Auditors	0	21,130	21,130	0	257,365	257,365	
Indirect Costs - Department of Revenue	0	123,599	123,599	0	118,058	118,058	
Colorado Department of Law	0	81.719	81,719	0	142.388	142.388	
OIT Purchased Services	Ö	43,983	43,983	Ő	79,213	79,213	
TOTAL STATE AGENCY SERVICES		270,431	270,431	0	603,327	603,327	
Non Personal Services Background Exp.	0	2,265	2,265	0	2,145	2,145	
TOTAL EXPENDITURES	0	3,094,262	3,094,262	0	2,796,307	2,796,307	
EXCESS OF REVENUES OVER EXPENDITURES	31,184	25,436,652	25,467,836	4,383	12,247,812	12,252,195	
OTHER FINANCING SOURCES (USES):							
Sports Betting Distribution	0	(11,489,790)	(11,489,790)	0	(8,075,834)	(8,075,834)	
Transferred to Hold-Harmless Fund	0	(746,727)	(746,727)	0	(488,782)	(488,782)	
Transfer from Sports Betting Fund	746,727	o′	746,727	488,782	0	488,782	
FUND BALANCE AT JULY 1, 2022 & 2021	493,165	12,253,994	12,747,159	0	8,570,798	8,570,798	
·		-			· · · · · · · · · · · · · · · · · · ·		
TOTAL FUND BAL. JUNE 30, 2023 & 2022	\$ 1,271,076	25,454,129	26,725,205	\$ 493,165 \$	12,253,994 \$	12,747,159	

### **COLORADO DIVISION OF GAMING** SPORTS BETTING STATEMENT OF BUDGET TO ACTUAL **TWELVE MONTHS ENDED JUNE 30, 2023** (UNAUDITED)

	BEGINNING BUDGET *	SUPPLE- MENTAL CHANGES / ROLLFORWARDS	ANNUAL REVISED ESTIMATED BUDGET **	100.0% OF BUDGETED AMOUNT	YEAR-TO-DATE ACTUAL	OVER / (UNDER) ANNUAL BUDGET	% EARNED % EXPENDED OF ANNUAL BUDGET
REVENUES:							
Sports Betting Taxes License and Application Fees Sports Betting Operations Fees Background Investigations Fines and Fees	\$ 12,607,943 185,250 2,536,075 89,860 0	0 0 0 0	\$ 12,607,943 185,250 2,536,075 89,860 0	185,250 2,536,075 89,860 0	175,570 1,985,500 101,184 214,752	(9,680) (550,575) 11,324 214,752	203.15% 94.77% 78.29% 112.60% 100.00%
Interest Revenue Other Revenue	97,141 0	0	97,141 0	97,141 0	439,884 449	342,743 449	452.83% 100.00%
TOTAL REVENUES	15,516,269	0	15,516,269	15,516,269	28,530,914	13,014,645	183.88%
EXPENDITURES:							
Personal Services	3,490,526	0	3,490,526	3,490,526	2,597,825	(892,701)	74.43%
Operating Expenditures	110,134	75,000	185,134	185,134	140,581	(44,553)	75.93%
Workers Compensation	6,254	0	6,254	6,254	6,254	0	100.00%
Risk Management	9,610	0	9,610	9,610	9,610	0	100.00%
Licensure Activities	23,721	0	23,721	23,721	18,044	(5,677)	76.07%
Leased Space	39,000	0	39,000	39,000	36,090	(2,910)	92.54%
Vehicle Lease Payments - Fixed	12,731	0	12,731	12,731	12,731	0	100.00%
Legal Services	81,572	147	81,719	81,719	81,719	0	100.00%
CORE Operations	21,561	0	21,561	21,561	21,561	0	100.00%
Payments to Office of Information Technology	43,983	0	43,983	43,983	43,983	0 (4.707)	100.00%
Indirect Costs - Department of Revenue	125,336		125,336	125,336	123,599	(1,737)	98.61%
Division Expenditures	3,964,428	75,147	4,039,575	4,039,575	3,091,997	(947,578)	76.54%
Non Personal Services Background Expenditures	35,582	0	35,582	35,582	2,265	(33,317)	6.37%
TOTAL EXPENDITURES	4,000,010	75,147	4,075,157	4,075,157	3,094,262	(980,895)	75.93%
EXCESS OF REVENUES OVER EXPENDITURES	\$11,516,259	N/A	\$ 11,441,112	\$ 11,441,112	\$ 25,436,652	\$ 13,995,540	222.33%

<sup>\*</sup> Represents original information given to the Commission in April of 2022. The percent of the fiscal year elapsed through June 30, 2023 is 100.0%. \*\* Amount includes Long Bill items and Supplemental Appropriations.



Specialized Business Group—Gaming 1707 Cole Blvd., Suite 300 Lakewood, CO 80401

### Memo

To: Colorado Limited Gaming Control Commission

From: Ryan Golden, Reporting Accountant

Date: August 24, 2023

Re: June 2023 Sports Betting Fund Financial Statements

Following are highlights from the Sports Betting Fund financial statements ending June 30, 2023.

Statement of Revenues, Expenditures, and Changes in Fund Balance

Current fiscal year Sports Betting Tax revenue was \$25,613,575 which is an increase of \$13,168,127 or 106% over the prior fiscal year. The current fiscal year increase in Sports Betting Tax revenue is due primarily to the year over year increase in Net Sports Betting Proceeds of 152%.

Current fiscal year Sports Betting Operations Fees revenue was \$1,985,500 which is a decrease of \$121,600 over the prior fiscal year. Through June of the current fiscal year 40 total operations fees were collected, 25 for internet operations and 15 for on-site operations. Through June of the prior fiscal year 43 total operations fees were collected, 26 for internet operations and 17 for on-site operations. Internet operations fees did not change year over year while on-site operations fees decreased in amount year over year.

Total Sports Betting Fund revenues through June 2023 increased by \$13,486,795 or 90% over June 2022.

Total Sports Betting Fund expenditures through June 2023 were \$3,094,262 which is an increase of 11% year over year. Although current fiscal year salaries and benefits, and professional services have increased by about \$584,000 in total, current fiscal year payments to the State Auditor have decreased by roughly \$236,000 due to the Sports Betting performance audit being completed in fiscal year 2022.

### Statement of Budget to Actual

Total revenues collected through June 2023 were about 184% of budgeted. Total expenditures were about 76% of budgeted, which is below the 100% of the fiscal year that has elapsed. Excess of revenues over expenditures was about 222% of budgeted.

Please feel free to contact me if you have any questions on the Sports Betting Fund financial statements.

DR 4044 (05/01/19)

# Item VII Stipulation & Agreement

### BEFORE THE COLORADO LIMITED GAMING CONTROL COMMISSION

Case No. DOG22002245

### STIPULATION AND AGREEMENT

IN THE MATTER OF:

Nicholas Joseph Epstein Support License No. 50580

Respondent.

The Colorado Division of Gaming (hereafter, the Division) and Nicholas Joseph Epstein, Sports Betting Support License No. 50580 (hereafter, Respondent), hereby stipulate and agree as follows:

- 1. The Colorado Limited Gaming Control Commission (hereafter, the Commission) has jurisdiction over Respondent and the subject matter of this Stipulation and Settlement Agreement ("Stipulation") as set forth in article 30 of Title 44, C.R.S., the Commission's rules under 1 C.C.R. 207-1 and -2, and the Administrative Procedure Act, article 4 of Title 24, C.R.S.
- 2. Respondent has been the subject of an investigation conducted by the Division under DOG case number DOG22002245, which resulted in the issuance by the Commission of an Order to Show Cause on or about February 16, 2023. The Order to Show Cause issued on or about February 16, 2023, is fully incorporated herein.
- 3. In the Order to Show Cause, the Division alleged Respondent violated the following statutes and rules/regulations, including:
  - A. Sections 44-30-1511(1)(c) and 44-30-1506(2)(b)(IV), C.R.S., and Regulations 1.3 and 6.11, Sports Betting Regulation, 1 CCR 207-2 [Charge I in the Order to Show Cause];
  - B. Sections 44-30-1511(1)(c) and 44-30-1506(6), (8), C.R.S., and Regulation 1.3, Sports Betting Regulation, 1 CCR 207-2 [Charge II in the Order to Show Cause];
  - C. Sections 44-30-1511(1)(c) and 44-30-1506(2)(b)(II), C.R.S., and Regulations 1.3 and 6.11, Sports Betting Regulation, 1 CCR 207-2 [Charge III in the Order to Show Cause];
  - D. Section 44-30-820, C.R.S. [Charge IV in the Order to Show Cause]; and,

- E. Sections 44-30-524, 44-30-504, and 44-30-801(2)(a), C.R.S., and Regulation 3.2(2) & (4), Sports Betting Regulation, 1 CCR 207-2 [Charge V in the Order to Show Cause].
- 4. The Division alleged Respondent committed violations of sections 44-30-524, 801, 820, 1506, and 1511, C.R.S., and Sports Betting Regulations 1.3, 3.2, and 6.11, Sports Betting Regulation, 1 CCR 207-2.
- 5. Respondent acknowledges receipt of sufficient notice, advisement of rights, and process in the proceedings of this case, and desires to resolve all issues, which were the subject of the investigation, by entering into this Stipulation.
- 6. The Division and Respondent have discussed the merits of the allegations, and they have come to a mutual agreement and understanding to jointly propose to the Commission a resolution of the allegations in lieu of proceeding to a hearing before the Commission on the Order to Show Cause to determine the merits of such allegations.
- 7. Respondent admits the violations alleged in Charge I contained in the Order to Show Cause issued on or about February 16, 2023, specifically violations of sections 44-30-1511(1)(c) and 44-30-1506(2)(b)(IV), C.R.S., and regulations 1.3 and 6.11, Sports Betting Regulation.
- 8. Instead of proceeding to a hearing on the merits of the Order to Show Cause, Respondent agrees to the following sanctions:
  - A. Respondent agrees to the surrender of his Sports Betting Support License No. 50580 and any and all privileges conferred under such license. Upon approval of this Stipulation and Agreement by the Colorado Limited Gaming Control Commission, Respondent's sports betting license shall be surrendered.
  - B. Respondent agrees to pay a fine of \$5,000.00, in lieu of the Commission issuing an order to show cause regarding Respondent. The \$5,000.00 fine shall be held in abeyance and payable only if Respondent applies for any Colorado gaming license during the five (5) years following the date that the Stipulation and Agreement is approved by the Colorado Limited Gaming Control Commission.
  - 6. Respondent agrees to strictly adhere to and meet all requirements established in this Stipulation and Agreement.
- 9. Proof of failure to comply with the terms of this Stipulation and Agreement shall be considered prima facie evidence of a violation of the Limited Gaming Act of 1991 and the rules promulgated pursuant thereto. If Respondent fails to comply with one or more of the conditions of this Stipulation and Agreement, Respondent will be ordered to appear before the Commission to show cause why further judgment and discipline should not be imposed against Respondent.
- 10. This Stipulation and Agreement shall not be effective unless and until approved by the Commission. The Commission ultimately has the right to accept or reject this Stipulation and Agreement. Should the Commission reject the terms hereof, Respondent's admissions herein shall

be withdrawn, and the Division may pursue an enforcement action against Respondent through the Commission's approval of an Order to Show Cause. Should the Commission modify any term hereof, Respondent may accept or reject the change. If Respondent rejects the modified terms, the Commission must receive a written objection at its Golden office within seven days of the Commission's determination, at which time Respondent's admissions herein will be withdrawn, and the Division may pursue an enforcement action against Respondent through the Commission's approval of an Order to Show Cause. Otherwise, Respondent shall be deemed to have accepted the modified terms imposed by the Commission.

- 11. By the signatures below, Respondent also acknowledges:
  - A. Respondent understands and has been advised of the maximum penalty under law if this matter proceeds to a hearing on the Order to Show Cause (revocation of licensing privileges and \$2,500 per count charged);
  - B. Respondent has the right to be represented by an attorney of the Respondent's choice, at the Respondent's expense;
  - C. Respondent has the right to a formal hearing in accordance with article 30 of Title 44, C.R.S., and Commission rules under 1 C.C.R. 207-1 and 207-2;
  - D. Respondent knowingly waives the right to a hearing on the Order to Show Cause, the right to compel the attendance of witnesses to testify in his behalf, the right to testify or not testify at the hearing in his behalf, the right to present a defense by oral and documentary evidence, and any rights to further due process not herein referenced, including the right to appeal;
  - E. Respondent voluntarily admits the violations noted above, and further agrees that this Stipulation incorporates all agreements between the parties, and that no other representation by agents of the Division or of the Office of the Attorney General induced participation in this Stipulation;
  - F. Respondent acknowledges having read and understood completely the terms of this Stipulation. Respondent enters this Stipulation knowingly and voluntarily, after the opportunity to consult with counsel, and with full understanding of the legal consequences of this Stipulation;
  - G. Respondent expressly states the terms of this Stipulation are fair, conscionable, and appropriate to reach a full and final resolution of this disciplinary matter; and,
  - H. Respondent knowingly and voluntarily waives the right to judicial review of this matter.
- 12. Each Party shall bear its own costs and fees incurred in this action.

- 13. This Stipulation is the complete integration of all understandings between the Parties. No addition, deletion, or amendment shall have any force or effect whatsoever, except as mutually agreed to in a writing signed by the Parties.
- 14. If this matter is referred to hearing for violation of this Stipulation, this Stipulation shall be admissible as evidence.
- 15. This Stipulation is a full and final resolution of case number DOG22002245. The pending disciplinary action proceeding under case no. DOG22002245 is dismissed upon final approval of this Stipulation by the Commission.
- 16. Should any term or provision of this Stipulation be declared invalid or become inoperative for any reason, such invalidity or failure does not affect the validity of any other term or provision hereof.
- 17. This Stipulation may be signed in counterparts, each of which has full force and effect upon execution by all Parties.
- 18. Once effective, this Stipulation becomes a public record in the Commission's custody at all times.

### AGREED TO BY:

Tom Ward

McDermott Stuart & Ward LLC Counsel for Nicholas Joseph Epstein

# Christopher Schroder Cate: 2023.08.01 11:12:19 -06'00' 2023 Respondent: Christopher Schroder Cate: 2023.08.01 11:12:19 -06'00' Christopher Schroder Cate: 2023.08.01 11:12:19 -06'00' Christopher Schroder Cate: 2023.08.01 11:12:19 -06'00' Colorado Division of Gaming Christopher Schroder Cate: 2023.08.01 11:12:19 -06'00' Colorado Division of Gaming Christopher Schroder Cate: 2023.08.01 11:12:19 -06'00' Cate: 2023.08.01 11:12:19

### BEFORE THE COLORADO LIMITED GAMING CONTROL COMMISSION

Case No. DOG22002245
ORDER APPROVING STIPULATION AND AGREEMENT
IN THE MATTER OF:
Nicholas Joseph Epstein Support License No. 50580,
Respondent.
The Commission, having reviewed the Stipulation and Agreement in this matter entered between the Division and the Respondent to resolve the allegations contained therein, finds the terms of the Stipulation and Agreement are reasonable and just.
THEREFORE, the Stipulation and Agreement is approved and its terms are hereby adopted as an Order of this Commission.
ORDERED AND ENTERED this day of, 2023.
COLORADO LIMITED GAMING CONTROL COMMISSION
By: Kevin Armstrong, Chair

### **CERTIFICATE OF SERVICE**

	•		n STIPULATION AND AGREEMENT AN ame in the United States mail, postage	D
prepaid,	, Colorado, this	day of	2023, addressed as follows:	
Torrey Samson Bradford Jones Colorado Departme	ent of Law orado Judicial Center <sup>h</sup> Floor	day oi	2023, addressed as follows:	
	Deno	nna Walan		
	Brea	ınne Nolan		

# Item VIII Stipulation & Agreement

### BEFORE THE COLORADO LIMITED GAMING CONTROL COMMISSION

Case No. DOG22002245

### STIPULATION AND AGREEMENT

IN THE MATTER OF:

Ted Kilgore Support License No. 50897,

Respondent.

The Colorado Division of Gaming (hereafter, the Division) and Respondent Ted Kilgore, Support License No. 50897 (hereafter, Respondent), hereby stipulate and agree as follows:

- 1. Respondent has been the subject of an investigation conducted by the Division under Division case number DOG22002245, arising from his employment at Monarch Black Hawk, Inc. d/b/a Monarch Casino Resort Spa ("Monarch") which related to potential violations of sections 44-30-524, 801, 820, 1506, and 1511, C.R.S., and Sports Betting Regulations 1.3, 3.2, and 6.11, Sports Betting Regulation, 1 CCR 207-2.
- 2. Respondent wishes to resolve all issues which may arise from the Division's investigation under Division case number DOG22002245 by entering into this Stipulation and Agreement in lieu of the Colorado Limited Gaming Control Commission issuing an order to show cause regarding Respondent.
- 3. The Division and Respondent have discussed the merits of the allegations, and they have come to a mutual agreement and understanding to jointly propose to the Commission a resolution of the allegations in lieu of the Commission issuing an order to show cause to Respondent arising from the Division's investigation.

### IT IS ALLEGED THAT:

- A. At all relevant times hereto, Respondent held support gaming license 50948.
- B. The Division investigated Respondent under Division case number DOG22002245, relating to potential violations of sections 44-30-524, 801, 820, 1506, and 1511, C.R.S., and Sports Betting Regulations 1.3, 3.2, and 6.11, Sports Betting Regulation, 1 CCR 207-2.
- 4. Instead of the Commission issuing an order to show cause and proceeding to a hearing on the merits of an order, Respondent agrees to the following sanctions:

- A. Respondent agrees to the surrender of his Support License No. 50948 and any and all privileges conferred under such license. Upon approval of this Stipulation and Agreement by the Colorado Limited Gaming Control Commission, Respondent's gaming license shall be surrendered.
- B. Respondent agrees to pay a fine of \$1,500.00, in lieu of the Colorado Limited Gaming Control Commission issuing an order to show cause regarding Respondent. The \$1,500.00 fine shall be held in abeyance and payable only if Respondent applies for any Colorado gaming license during the ten (10) years following the date that the Stipulation and Agreement is approved by the Colorado Limited Gaming Control Commission.
- 6. Respondent agrees to strictly adhere to and meet all requirements established in this Stipulation and Agreement.
- 7. Proof of failure to comply with the terms of this Stipulation and Agreement shall be considered prima facie evidence of a violation of the Limited Gaming Act of 1991 and the rules promulgated pursuant thereto. If Respondent fails to comply with one or more of the conditions of this Stipulation and Agreement, Respondent will be ordered to appear before the Commission to show cause why further judgment and discipline should not be imposed against Respondent.
- 8. This Stipulation and Agreement shall not be effective unless and until approved by the Commission. The Commission ultimately has the right to accept or reject this Stipulation and Agreement. Should the Commission reject the terms hereof, Respondent's admissions herein shall be withdrawn, and the Division may pursue an enforcement action against Respondent through the Commission's approval of an Order to Show Cause. Should the Commission modify any term hereof, Respondent may accept or reject the change. If Respondent rejects the modified terms, the Commission must receive a written objection at its Golden office within seven days of the Commission's determination, at which time Respondent's admissions herein will be withdrawn, and the Division may pursue an enforcement action against Respondent through the Commission's approval of an Order to Show Cause. Otherwise, Respondent shall be deemed to have accepted the modified terms imposed by the Commission.
- 9. By the signatures below, Respondent also acknowledges:
  - A. Respondent understands and has been advised of the maximum penalty under law if an Order to Show Cause is approved and filed, and the matter proceeds to a hearing on an order to show cause (revocation of licensing privileges and \$2,500 per count charged);
  - B. Respondent waives the right to a hearing on an order to show cause, the right to compel the attendance of witnesses to testify in his behalf, the right

to testify or not testify at the hearing in his behalf, and any rights to further due process not herein referenced, including the right to appeal;

C. Respondent agrees that this Stipulation and Agreement incorporates all agreements between the parties, and that no other representation by agents of the Division or of the Office of the Attorney General induced participation in this Stipulation and Agreement.

### AGREED TO BY:

Counsel for the Division of Gaming

Christopher Schroder "	Date: 2023.08.01 11:00:09 -06'00'	, 2023
ChristopherSchroder		,
Director		
Colorado Division of Gaming		
Respondent:		
Ted Kilgon	7/11	, 2023
Ted Kilgore		
Support License No. 50897		
APPROVED AS TO FORM:		
8		
		01,2023
Torrey Samson		
Assistant Attorney General		

### BEFORE THE COLORADO LIMITED GAMING CONTROL COMMISSION

Case No. DOG22002245
ORDER APPROVING STIPULATION AND AGREEMENT
IN THE MATTER OF:
Ted Kilgore Support License No. 50897,
Respondent.
The Commission, having reviewed the Stipulation and Agreement in this matter entered betwee the Division and the Respondent to resolve the allegations contained therein, finds the terms of the Stipulation and Agreement are reasonable and just.
THEREFORE, the Stipulation and Agreement is approved and its terms are hereby adopted as a Order of this Commission.
ORDERED AND ENTERED this day of, 2023.
COLORADO LIMITED GAMING CONTROL COMMISSION
By:  Kevin Armstrong, Chair

### **CERTIFICATE OF SERVICE**

ORDER upon all pa	rties herein by deposi	ting copies of sa	ame in the United States mail, postage 2023, addressed as follows:
Ted Kilgore			
Torrey Samson			
Bradford Jones			
Colorado Departmer			
Ralph L. Carr Colora			
1300 Broadway, 8 <sup>th</sup>			
Denver, Colorado 80	)203		
	Brea	nne Nolan	